

ADONIS Through the looking glass

Boo Squires Allianz ADONIS SME SPM September 2024 © Allianz 2024

Allianz 🕕

Adoption Diversity Ownership Nurture mplementation Success

Be Brave

Allianz 🕕



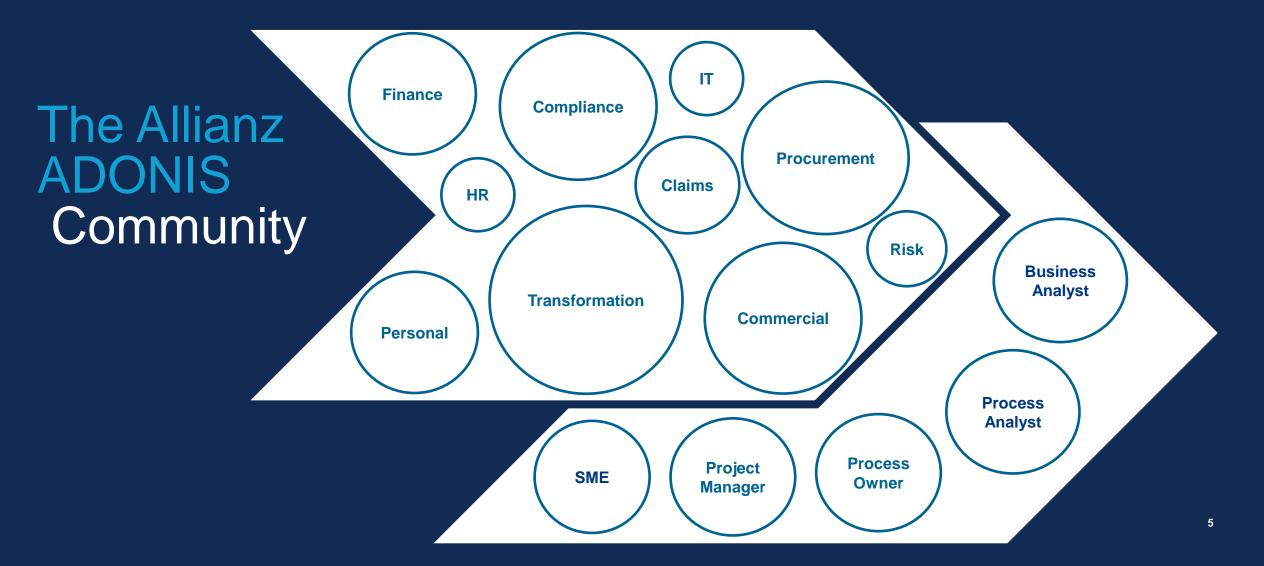


With Heart





Everybody Counts





6

Adonis has been instrumental in us having **full process maps** for mid-term adjustments on Fleet policies across the UK and India, for us this means we have a detailed map of the **entire process** so this can be **easily followed** when training new members of staff.

We felt having process maps **future proofs** us for any changes that may come in in future, with the world of technology ever evolving it's inevitable that our **technical approach may change**, and **new systems** will be **deployed** and with this in mind it makes it much easier to amend existing maps as we can **simply amend the steps** in the process


Testimonial from Leanne Newton – Motor Fleet Manager



Allianz (II)



Looking ahead



Thank you!





Summary

Allianz UK: ADONIS Through the Looking Glass

Vincent Paquette

16/09/2024



ADONIS Through the Looking Glass



Summary



Understanding the importance of roles and responsibilities

Providing your users with the required support

- Best practices
- Customer service
- A community





ADONIS Process Simulation

Maximising Transparency and Process Efficiency

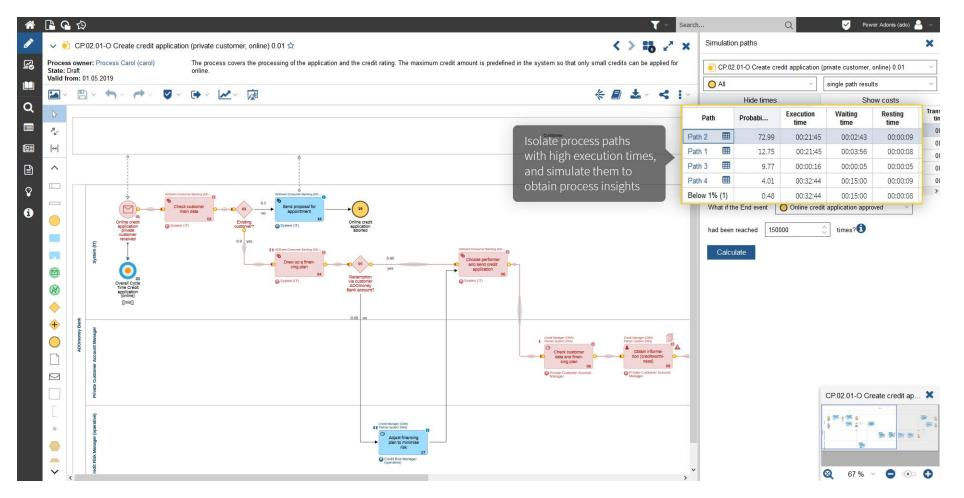
Vincent Paquette



ADONIS Process Simulation



Analyse Your Digital Twin, Optimize Your Business



Achieve Operational Excellence

Simulate your business processes, and stay one step ahead of the curve to tackle current and future company bottlenecks.



ADONIS Process Simulation

Analyse Your Digital Twin, Optimize Your Business

Transform Your Business With The Right Investments

Get a full overview of how your processes impact company resources, evaluate trade-offs to invest in optimized processes, and let the simulation results in ADONIS yield the right change proposals.



ි C දා						٣ ~	Search	Q	Powe	Adonis (ado) -
III Result analysis: (Claim settlement non-lif	e 1 (paper-based), Claim	S						< >	10 × ×
Overview	Activities	Capacity	End events & paths							
per year	per month	per day	per process							
Simulation param	neters									x 0
	Name ↑		Execution time	Waiting time	Resting time	Transport time	Cycle time	Non-personnel costs	Personnel costs	Total costs
🛐 Claim settlement r	non-life 1 (paper-based) 0.0	01	02:00:20	06:26:47	00:24:13	1d 04:05:09	2d 04:52:30	27.67	79.89	107.5
Claim settlement non-life 2 (WF-enabled) 0.01			01:52:47	03:11:15	00:00:00	00:00:00	05:00:03	27.37	76.40	103.7
Claim settlement non-life 3 (WF-enabled & RPA-support) 0.01			01:23:16	03: <mark>11:</mark> 26	00:00:00	00:00:00	04:34:18	25.83	66.30	92.1
Claim settlement non-life 4 (Online & WF-Automated) 0.01			00:51:29	02:45:56	00:00:00	00:00:00	03:35:49	25.20	54.42	79.6
						00 00 00	03:33:02	24.87	53.70	78.5
Claim settlement r		nline & WF-Automated) 0.0		02:43:48	00:00:00	00:00:00	03.33.02	24.07	55.70	
Claim settlement r	Invest and ha Simula	in the right proc ave ADONIS Pro ation guide you ess transformati	cesses cess	02:43:48	00:00:00	00:00:00	05.33.02	24.01	55.70	
Claim settlement r	Invest and ha Simula	in the right prod ave ADONIS Pro ation guide you	cesses cess	02:43:48				Personn		<i>ju</i> .

Connect with us.

And feel our heartbeat.

5 in X 🖂 🔇



- Free Webinars and regional Events
- Trending Topics in BPM, EA & GRC
- Updates, News & Highlights

www.boc-group.com/newsletter



